Honeywell

Rapid Eye™ Multi Media LT

Digital Recording & Transmission System

More than a DVR, Rapid Eye[™] Multi-Media LT (REMLT) provides a cost effective, powerful, and intelligent digital storage management tool that combines video, audio, and data capabilities in a single remote unit. The system is designed to record, search and transmit your video, audio and data transactions—providing users with both live and post-event assessment options.

The system consists of three major components which include: the **Recorder Unit (RU)**, featuring LocalView, the local user interface that provides on-site video, audio and data management capabilities and basic system and camera



configuration; **ONEADMIN** Software, the workstation/serverbased administration tool capable of single site and multiple user management; **VIEW** Software, the feature-rich, workstation-based operator program. The powerful combination of ONEADMIN and VIEW truly differentiate the REMLT system from the competition.

REMLT can be seamlessly integrated with existing video equipment and incorporated into any TCP/IP and/or Dial-up network—making it one of the most cost-effective solutions for both new and existing video security systems.

FEATURES

Hardware Features:

- 4 or 9 Looping Video Inputs
- Optional CD-RW drive for clip generation and easy software upgrades
- Storage capacity from 200, 400, 600, 800 & 1250 Camera Days
- 4 or 9 Alarm Inputs
- 4 Control Outputs
- Fault Relay (Alarm panel ready)
- Public Display Mode
 - Multiplexed using Composite Video Output
 - Switching using SPOT Monitor Output
- Single Audio Channel (Bi-directional)
- 10/100 Network (RJ45)
- Internal Modem standard on some models
- 2 RS-232 Serial Ports (DB9) for POS data capture, PTZ control and external modem
- Shock mounted hard drive
- Easy integration with existing or new CCTV equipment

Software Features:

- Single Site Single User License of ADMIN & VIEW included with unit
- 100% compatible with all Rapid Eye Multi and Multi-Media units
- 3 Resolutions selectable on a per camera basis:
 - Independently for Live & Record with
 - 640 x 240 * 320 x 240 * 160 x 120 (NTSC)
 - 192 x 144 * 384 x 288 * 704 x 288 (PAL)
 - No impact on recording rates
- DHCP enabled for networks supporting DHCP Server and WINS or DNS
- SNTP client automatically synchronize to SNTP servers
- S.M.A.R.T. Alarm to detect potential hard disk drive failures
- LocalView Mouse driven local user interface
 VGA or Composite Video Output
- Built-in POS or ATM data capture capability up to 4 devices AVBPIT4POS
- RapidSearch[™] for video evidence by Events, Data, Motion or Alarm
- Record & Alarm Scheduling
- Remote Alarm monitoring
- Remote Site Tours Local Live Tour
- Authenticated proprietary file format (REM) for integrity of evidence
- VxWorks[™] A secure, stable multi-tasking real-time operating system (RU)

Rapid Eye™ Multi Media LT Recorder Unit, Local View & Public Display

Recorder Unit

The RU is the heart of the REMLT system and designed to satisfy the security industry's growing demand for an integrated video security tool. The RU was engineered from it's inception for durability and reliability to meet the stringent requirements of today's security environment.

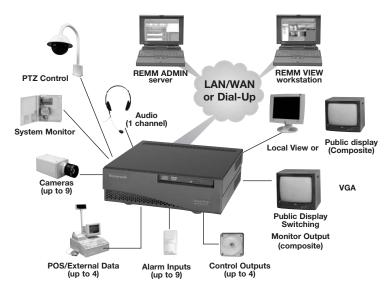
The rugged chassis offers a sleek, compact design suited for desktop or shelf installations. It fits easily on a shelf in a standard 19" EIA rack and occupies the equivalent 2U in height. The optional CD-RW drive for creating evidence clips of your security data locally at the RU site; is front panel accessible. The RU is equipped with a single 2-way audio channel that offer users the ability to monitor and record a synchronized audio stream. Data handling capabilities enable the RU to connect with a growing list of POS devices such as cash registers and ATMs for monitoring, recording and retrieval of critical business data. All physical connections are made directly to the RU, including 4 or 9 cameras, 4 or 9 alarm input devices, four auxiliary control outputs, two serial ports for control of most industry standard PTZ domes, connection to POS and ATM devices and an external modem if required. Using our multi-port protocol interface translator (AVBPIT4POS) up to four POS or ATM devices can be connected to a single serial port on the RU. The RU is offered in 34 standard configurations, making it one of the most versatile products in the industry. This versatility focuses on real issues confronting users of digital recording products today including, length of time for storage of video, video capture rate (ips), and the option to record incident clips to a CD-RW at the RU site. Our intuitive RU model number allows you to configure the right unit for every application. (See ordering information on back.)

LocalView

LocalView, the local user interface, enables the user to define basic system and camera configurations, view live and recorded video, audio, and data at the RU site. LocalView features three levels of password protected security. Using only a VGA or NTSC monitor (not supplied), and a PS2 mouse (supplied), the user can configure system and network settings such as: unit name, time zone, date, IP address, network mask and gateway. Camera configurations include: live video window, settings box for manual and AGC controls, selected camera box for name and type (camera) designation, and a recording box for quality, rate (capture) and resolution settings. Video management capabilities include: eight Live video tabs that are individually configurable by selecting from one of 15 pre-defined camera grids. The grids range from a single camera to a 3x3 matrix, allowing a multiplexed view of all 9 cameras in a single panel. The live video tabs can be made to cycle through automatically. creating a user definable "Live Tour" of all cameras attached to the RU. Recorded video, audio and data can also be reviewed and played back in its own video tab called Clip Builder. Clip Builder can be arranged in any of the 15 predefined grids allowing up to 9 video streams to be displayed. Clip builder also provides a utility to create a video clip using start and stop times. A user can store the clip to the RU's hard drive or directly to a CD-RW if the unit is equipped with the optional CD-RW drive. The clip player tab provides a utility to review a pre-recorded clip from the RU's hard drive, or from a previously recorded CD. loaded in the CD-RW drive. Both Clip Builder and Clip Player provide mouse selectable, VCR-like controls, such as, play, pause, fast forward and rewind.

Public Display

The RU provides several methods for satisfying Public Display requirements to a composite video output. The Composite Video output of the LocalView can be used to display a multiplexed view or several different multiplexed views of all cameras on a composite monitor. The Spot Monitor Output provides a user configurable switching output of all available cameras.



BASIC SYSTEM DIAGRAM

Rapid Eye™ Multi Media LT

ADMIN Software HRM62ONEAD (included w/RU)

ONEADMIN Software, REMLT's system administration tool, is capable of single site, multiple user, and alarm station management. Can be upgraded to a multi-site full version of ADMIN by ordering HRM62UPADMIN.

HRM62ADMIN

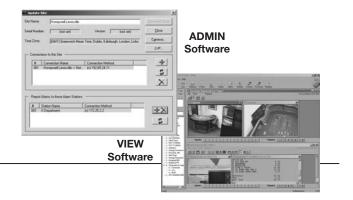
(ordered separately)

ADMIN can also be hosted on a network server using any of these common networked database protocols including, Access, SQL or MSDE, serving thousands of users and sites. ADMIN makes controlling and administering a multi-site, multi-user, enterprise-wide system fast, easy and secure. This Windows-based administration software provides a user friendly GUI for creating REMLT's database.

VIEW Software HRM62VIEW

(ordered separately)

VIEW Software is the feature rich, Windows-based operator software that provides a user friendly GUI for complete operation and configuration of one or many different RUs



simultaneously. Observe and monitor live or recorded video, audio and data from any RU listed in your site tab. Connect to multiple sites simultaneously using multiple connection methods from the same or multiple workstations can connect to the same RU site using multiple connection methods. LAN/WAN networks and dial-up connections are supported with a standard TCP/IP protocol. Dial-up connections can be made using PSTN or ISDN with appropriate hardware. Control multiple PTZ cameras, monitor the 2-way audio channel, monitor up to four streams of POS or ATM generated data, configure 4 or 9 alarm input devices, and control four auxiliary outputs-all from within a single session of VIEW. Define event and alarm conditions including motion detection on a per-camera basis, search for events, logs and data strings and review the associated video, audio and data instantly using the RapidSearch™ feature in VIEW.

FEATURES

Video Features:

- 4 or 9 BNC composite video looping inputs with auto termination
- RU available with capture rates of 20 or 40 ips, capture rate is independent and not impacted when using the multiple resolution settings available
- Individual camera configuration including multiple resolutions, name, camera type, manual or AGC control of video image, recording rate in ips and image quality
- Advanced video motion detection with user definable exclusion zones per camera
- Auto detection and changeover of camera type from color to monochrome in low light situations (when using color/monochrome change over cameras)
- LocalView the local user interface provides on-site live monitoring, review of recorded video, audio & data, local clip generation and record clip to a CD-RW on RU equipped with CD-RW drive
- LocalView A single live stream of video will be displayed at a resolution of 704 x 480 (NTSC)/ 704 x 576 (PAL) when using a single stream grid in a Live tab
- Public Display Mode User-configurable switched and/or multiplexed outputs available

Audio Features:

- One channel synchronized with the video and data streams
- Bi-directional audio The VIEW operator can talk and/or listen and choose to record on each direction independently, directly to the remote site(s)
- Monitor, record and record-to-clip with associated video and data streams locally and remotely

Data Features:

- Monitor and record critical business data from ATM and POS devices
- Review and search recorded data using our data search engine; review associated video stream
- Support for up to four separate data sources, with each data stream displayed as an individual window within the VIEW & LocalView environments (additional hardware required)

Rapid Eye™ <u>Multi Media LT</u>

Digital Recording & Transmission System

SPECIFICATIONS

Remote Unit Hardware Capacity

Max per	-
Remote Unit	
4 or 9	• V
4 or 9	-
4	-
1	• V
	Remote Unit 4 or 9

Rapid Eye VIEW Software Capacity

	Max per
Sessions	Remote Unit
Live video sessions (all users)	32 streams
Video retrieval sessions (all users)	32 streams
Users viewing live video	10 sessions
(and activating outputs)	
Users retrieving video	10 sessions
Users accessing alarms	10 sessions
Users accessing events	10 sessions
Users accessing Maintenance	1 session

ONEADMIN and VIEW Workstation Requirements

(Minimum recommendations)

- IBM-compatible PC
- Microsoft Windows 98, NT, ME, 2000 or XP
- Pentium II or Pentium III class CPU (min. 600MHz recommended)
- 128MB RAM
- 200MB of free hard disk space, plus adequate storage for video clips
- CD-ROM (for software installation and upgrades)
- Video card(s) and monitor(s) that supports SVGA mode (800x600 pixels) or better (XGA 1280x1024 preferred)
- Mouse or other Windows compatible pointing device
- For dial-up connections *Honeywell Video Systems approved V.90/V.92 modem or ISDN modem
- For LAN connections Windows compatible 10/100 Fast Ethernet Network Interface Card (NIC) configured for TCP/IP protocol

System Specifications

- Video Standards:
 - NTSC/EIA or PAL/CCIR
- Individual AGC profile and configuration settings for each camera
- Video Format: REM proprietary 3 resolutions available:
- 160 x 120 320 x 240 640 x 240 (NTSC)
- 192 x 144 384 x 288 704 x 288 (PAL)
- 24-bit true color (over 16 million colors)
- Record and Transmission Format: modified
 H.261/263 (DCT) w/proprietary dual threshold processing yielding high quality vs. bit rate
- Record Mode: continuous circular buffer (FIFO)
- System Record Capacity: 200, 400, 600, 800, or 1250 camera days (based on model)

Note: * Honeywell Video Systems approved PC modems at time of this printing include: Zoom Model 2920 internal PCI modem, Zoom Model 3049L external serial modem and Zoom Model 3075 PCMCIA modem. Contact Honeywell Video Systems representative for latest approved models @ 1-800-769-CCTV.

- System Update Rate: (maximum)

 20 or 40 ips (based on model)
 Individual camera selectable from 1/4 to 30 ips

 Video Quality Settings:

 10 = highest guality, shortest record duration
 - 1 = lowest quality, longest record duration
- Video Motion Detection and Search:
- User-configurable to sense mass and motion intensity within multiple regions-of-interest
- User-configurable post event video motion search within multiple regions-of-interest
- POS/ATM and Event/Alarm Action Filters:
- Initiate action and/or report upon specific serial data or event transactions
- Post-event search of a specific recorded data stream qualifier
- Record and Remote Reporting of Events:
- Session
 - * Session request
 - * Session rejection
 - * Session disconnect
- System
 - * Run-time failure * Self restart
 - * Reboot * Video Recording
 - * Time server, synchronization
 - and system clock drift
 - * S.M.A.R.T * Maintenance
 - * System configuration
 - * Security modification
 - * System file modification
 - * Synchronize time
 - * Clear storage * Clear Stream
- Inputs
 - * Input sensor activation/deactivation
- Outputs
 - * Output sensor activation/deactivation
- Video
 - * Video loss/restore
- Motion
 - * Video motion detection
 - * POS/ATM data
- Mass Storage: [1] hard drive
- Drive is shock mounted
- Removable Media: [1] Factory installed CD/RW drive
- Supports optional CD/RW drive for event back up and archiving
 SNTP Client: "Simple Network Time Protocol"
 - Synchronize all devices on the network to a SNTP server
- DHCP enabled: "Dynamic Host" (for networks supporting DHCP Servers and
- WINS or DNS name servers)
- Video Inputs: [4 or 9] composite 1Vp-p
- Looping BNC w/ 75 Ohm auto termination

Rapid Eye™ <u>Multi Media LT</u>

Digital Recording & Transmission System

SPECIFICATIONS CONTINUED

Rear Panel Connections

- Video Inputs: [4 or 9] composite 1Vp-p
 - NTSC/PAL software selectable
 - Looping BNC inputs/outputs
- Video Outputs: [1] composite 1Vp-p
 Monitor 1: NTSC/PAL spot or sequential realtime switcher
- Audio Input: [1] Microphone level
- Mic input via 3.5mm stereo mini jack
- Audio Output: [2] Line Level
 - Line output via 3.5mm stereo mini jack
- Alarm/Control Inputs: [4 or 9]
 - TTL level, dry contact or EOL (end-of-line) resistor sensing
 - Software configured as NC, NO or 2K EOL
 - Removable 3.5mm terminal block plugs
- General Purpose Control Outputs: [4] 5V TTL
 - Removable 3.5mm terminal block plugs
 - 50mA max @ 5V each output
- Fault Relay: DPDT Form C Relay 28V, 3A – Monitors internal watchdog circuitry
- Serial Ports: [2] RS-232
 - COM1: DB9 (M) External modem, PTZ control or POS/ATM (cables provided)
 - COM2: DB9 (M) PTZ control or hyper terminal configuration (cable & adapters provided)
- Modem/Telco: [1] V.90 multi-protocol modem on 20 ips machines only
 - 19.2Kbps to 33.6Kbps on typical North American dial-up connection
 - Standard RJ11 handset cable interface (cable provided)
- Networking: [1] 10/100 baseT fast ethernet
 - Standard RJ45 supporting CAT5 cable plug
- Desktop Monitor: [1] VGA
 Supports LocalView UI through standard analog desktop monitor (800x600 support required)
- Composite Video Out: [1] NTSC/PAL
 Supports Local View or Public Display mode
- PS2 Mouse: [1] 6pin MiniDIN
- Supports LocalView UI functions (PS2 mouse provided)
- PS2 Keyboard: [1] 6pin MiniDIN
 Not required for operation
- USB Ports: [2] reserved for future use
- AC Power: [1] 100 230VAC 50/60Hz input
- Modular IEC-320 connector (regional power-cord provided)



Rapid Eye[™] Multi Media LT Rear Panel

PTZ Dome Control

- Honeywell Video Systems RapidDome and Orbiter Domes
- Honeywell Video Systems Domes KD6 Series using VCL or Pelco P or D code

Also compatible with other manufacturers including:

- Javelin 308 Series
- Kalatel
- Pelco P&D codes
- Sensormatic RS422

Electrical

- Nominal Power Requirements:
 - 115 230VAC, 60-50Hz, 4-2A
 - Auto Sensing 115V/230V operation

Mechanical

- Desktop or rack mount configurable:
- EIA 19" rack Shelf mount available as an option
- Dimensions:
 - 3.4" (2U) H x 11.3" W x 12.5" D (85mm H x 282mm W x 318mm D)
- Weight: (model dependent)
 - Unit weight: 15lbs (7kg)
 - Shipping weight: 17lbs (8kg)

Environmental

- Operating Temperature:
 - Non-condensing, 40° to 104° F (5° to 40°C)

Regulatory

- Emissions
 - FCC: Part15, Class B
 - CE: EN61000-6-3:2001, (Class B)
 - CE: EN61000-3-2:2000, (Harmonics)
- Safety
 - UL-Listed for U.S. and Canada:
 - UL 1950, CAN/CSA-C22.2 No. 60950-00
 - CE: EN60950: 2000

Rapid Eye[™] Multi Media LT

Digital Recording & Transmission System

CAPACITY AND ORDERING INFORMATION

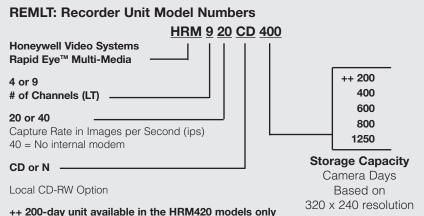
			TOTAL		IWAGE	SPER SECU	nD (exa	mpies) —			
	1	4	8	12	16	20	24	28	32	36	40
200	200	50	25	17	13	10	8	7	6	6	5
400	400	100	50	33	25	20	17	14	13	11	10
600	600	150	75	50	38	30	25	21	19	17	15
800	800	200	100	67	50	40	33	29	25	22	20
1250	1250	313	156	104	78	63	52	45	39	35	31
	400 600 800	400 400 600 600 800 800	200 200 50 400 400 100 600 600 150 800 800 200	1 4 8 200 200 50 25 400 400 100 50 600 600 150 75 800 800 200 100	1 4 8 12 200 200 50 25 17 400 400 100 50 33 600 600 150 75 50 800 800 200 100 67	1 4 8 12 16 200 200 50 25 17 13 400 400 100 50 33 25 600 600 150 75 50 38 800 800 200 100 67 50	1 4 8 12 16 20 200 200 50 25 17 13 10 400 400 100 50 33 25 20 600 600 150 75 50 38 30 800 800 200 100 67 50 40	1 4 8 12 16 20 24 200 200 50 25 17 13 10 8 400 400 100 50 33 25 20 17 600 600 150 75 50 38 30 25 800 800 200 100 67 50 40 33	200 200 50 25 17 13 10 8 7 400 400 100 50 33 25 20 17 14 600 600 150 75 50 38 30 25 21 800 800 200 100 67 50 40 33 29	1 4 8 12 16 20 24 28 32 200 200 50 25 17 13 10 8 7 6 400 400 100 50 33 25 200 17 14 13 600 600 150 75 50 38 30 25 21 19 800 800 200 100 67 50 40 33 29 25	1 4 8 12 16 20 24 28 32 36 200 200 50 25 17 13 100 8 7 6 6 400 400 100 50 33 25 200 17 14 13 11 600 600 150 75 50 38 30 25 21 19 17 800 800 200 100 67 50 40 33 29 25 22

Typical Number of Days of Recorded Video –

Estimating the number of days a Rapid Eye™ Multi-Media LT Unit will record: (See web site for storage estimator.)

- Based on your application need, determine each camera's desired update rate (in images per second). Sum total of all cameras' ips cannot exceed RU ratings.
- If all cameras are set for the same update rate, simply multiply the update rate times the total number of cameras, (e.g., 2 cameras x 8 ips = 16 total ips)
- If all cameras are not set for the same update rate, add each camera's update rate (in images per second) together (e.g., 6 ips for camera one + 10 ips for camera two = 16 ips total).
- Locate your total images per second in the chart above. The column underneath helps you select the appropriate RU for your application's record duration requirements.
- The above table shows typical durations that assume: a quality setting of 7 and no audio or data recording; securely mounted cameras with wide angle lenses; up to two non-auto-panning domes (pre-set operation recommended).
- Record duration, or the quantity of images that can be recorded on RU hard drives, can vary from half to two times the typical results shown in the chart above.

ORDERING:



REMLT Accessories

DESCRIPTION
Code Converter, RS232 to RS485
Camera Surge Protector, Power and Video
Code Distributor, 8x RS485 outputs
Dome Surge Protector, Power, Video and Data
RU Surge Protector, Battery Backup
Rack Mount Kit for ASP16
Single Port PIT, POS, RS232/RS232
Four Port PIT, POS, RS232/RS232

++ 200-day unit available in the HRM420 models only

Software Part Numbers

MODEL NUMBER DESCRIPTION

HRM62ONEAD:	Single site ADMIN & VIEW Software CD included with REMLT unit
HRM62ADMIN:	ADMIN & VIEW Software CD & User Manuals
HRM62VIEW:	VIEW Software CD & User Manual
HRM62UPADMIN:	ADMIN, VIEW & System Upgrade CD & User Manuals
HRM62CLIP:	CLIP Player for Windows

Specifications are subject to change without notice. All product and company names are trademarks, service marks or registered trademarks of their respective holders.

Honeywell Security

Honeywell Video Systems 2700 Blankenbaker Pkwy, Suite 150 Louisville, KY 40299 800 796 CCTV www.honeywell.com

I /REMULTV6/D March 2005 ©2005 Honeywell International Inc.

